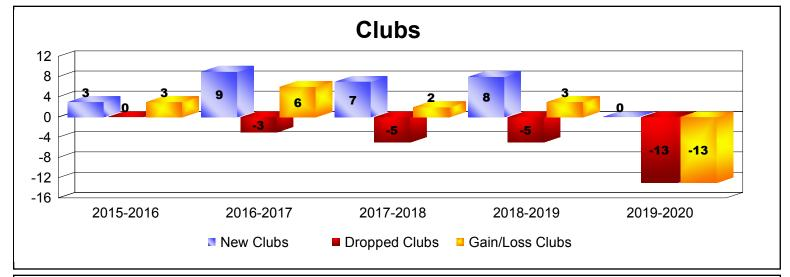
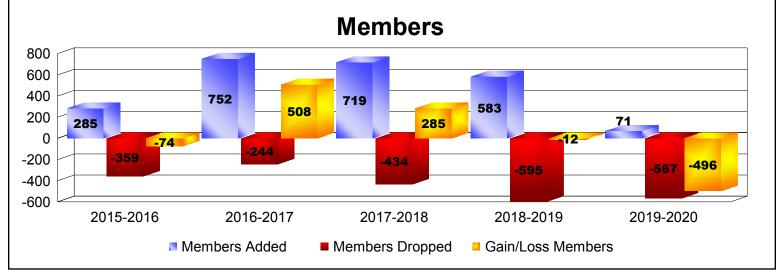
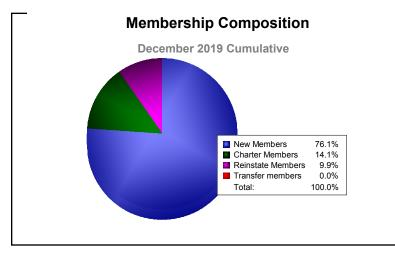
District 301 E

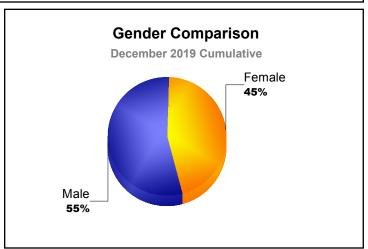
As of December 2019 Cumulative

Year	New Clubs	Dropped Clubs	Gain/ Loss Clubs	New Members	Charter Members	Reinstate Members	Transfer Members	Total Member Added	Total Members Dropped	Gain/ Loss Members
2015-2016	3	0	3	185	89	8	3	285	-359	-74
2016-2017	9	-3	6	525	196	29	2	752	-244	508
2017-2018	7	-5	2	506	193	20	0	719	-434	285
2018-2019	8	-5	3	305	202	68	8	583	-595	-12
2019-2020	0	-13	-13	54	10	7	0	71	-567	-496
Average	5	-5	0	315	138	26	3	482	-440	42









MBR0065 Page 1 of 1 1/6/2020 4:36:07AM